### HNUE JOURNAL OF SCIENCE

Natural Sciences 2024, Volume 69, Issue 3, pp. 148-153 This paper is available online at http://hnuejs.edu.vn/ns

DOI: 10.18173/2354-1059.2024-0044

# Microchirita bimaculata (GESNERIACEAE), A NEWLY RECORDED SPECIES FOR THE FLORA OF VIETNAM

Ha Thi Dung<sup>1</sup>, Tran The Bach<sup>2, 3</sup>, Ha Minh Tam<sup>4</sup>, Nguyen Mau Hoang Quan<sup>5</sup> and Bui Thu Ha<sup>5,\*</sup>

<sup>1</sup>Hanoi Crop Production and Plant Protection Sub-Department, Hanoi city, Vietnam <sup>2</sup>Institute of Ecology and Biological Resources, Vietnam Academy of Science and Technology, Hanoi city, Vietnam

<sup>3</sup>Graduate University of Science and Technology, Vietnam Academy of Science and Technology, Hanoi city, Vietnam

<sup>4</sup>Hanoi Pedagogical University 2, Vinh Phuc province, Vietnam <sup>5</sup>Faculty of Biology, Hanoi National University of Education, Hanoi city, Vietnam \*Corresponding author: Bui Thu Ha, e-mail: habt@hnue.edu.vn

Received October 4, 2024. Revised October 25, 2024. Accepted October 31, 2024.

Abstract. Plant specimens coded as Dung 051120221 at Hanoi (HN) Herbarium of the Institute of Ecology and Biological Resources, were identified as *Microchirita bimaculata* (D. Wood) A. Weber & D. J. Middleton. This is a newly recorded species for the flora of Vietnam. The morphological comparison method is applied appropriately in the study. *Microchirita* in Vietnam includes 8 updated species: *M. aratriformis* (D. Wood) A. Weber & D. J. Middleton, *M. bimaculata* (D. Wood) A. Weber & D. J. Middleton, *M. hamosa* (R. Br.) Yin Z. Wang, *M. involucrata* (Craib) Yin Z. Wang, *M. lavandulacea* (Stapf) Yin Z. Wang, *M. minor* Z. B. Xin, T. V. Do & F. Wen, *M. purpurea* D. J. Middleton & Triboun, *M. rupestris* (Ridl.) A. Weber & D. J. Middleton. *M. bimaculata* is distinguished from the remaining 7 species by the characteristics of "bracts absent; corolla yellow with a red-brown patch inside". The identification key for species of the genus *Microchirita* currently known in Vietnam was established. *M. bimaculata* in Vietnam has been described in detail with accepted scientific name, synonym, morphological description, loc. class., typus, ecology, flower and fruit season, distribution, research sampling, images.

Keywords: Microchirita bimaculata, Gesneriaceae, Dak Nong, Vietnam, Thailand.

## 1. Introduction

The genus *Microchirita* (Gesneriaceae) is distributed from southern China to tropical Asia and includes 48 accepted species (POWO 2024) [1]. In Vietnam, there are 7 recorded

species [2]-[5] including *M. aratriformis* (D. Wood) A. Weber & D. J. Middleton, and *M. hamosa* (R. Br.) Yin Z. Wang, *M. involucrata* (Craib) Yin Z. Wang, *M. lavandulacea* (Stapf) Yin Z. Wang., *M. minor* Z.B.Xin, T.V.Do & F.Wen, *M. purpurea* D.J.Middleton & Triboun and *M. rupestris* (Ridl.) A.Weber & D.J.Middleton.

During studying samples at the HN Herbarium (Thiers 2024) [6], Institute of Ecology and Biological Resources and documents, plant specimens with the code Dung 051120221 (HN) were preliminarily identified as *Microchirita bimaculata*, which has yet recorded in Vietnam.

Microchirita bimaculata is a supplementary species in Vietnam's flora, playing an essential role in maintaining and enhancing biodiversity [7]. Although this species is currently not common, it significantly contributes to the ecosystem through genetic diversity, ecological balance, and environmental improvement. In the context of climate change and human impacts, Microchirita bimaculata and similar species support ecosystem resilience and adaptability.

The study of morphological characteristics of the specimens is necessary for their identification as *M. bimaculata* (D. Wood) A. Weber & D. J. Middleton. This is a newly recorded species for the flora of Vietnam.

### 2. Content

### 2.1. Materials and Methods

Materials: Specimens of *Microchirita* in Vietnam are stored in Hanoi Herbarium, Institute of Ecology and Biological Resources, Vietnam Academy of Science and Technology.

Methods: The morphologically compared method is used for the study. Major morphological characteristics are observed, described, recorded, and compared with other specimens of *Microchirita* and relevant documents [2]-[4]. An identification key has been established for *Microchirita* in Vietnam. Based on the key, the scientific name and description of the species was determined. Morphological characteristics of specimens coded as Dung 051120221 were compared with type specimens and original morphological description of *Microchirita immaculate*.

### 2.2. Results

## **2.2.1.** Morphological description of *Microchirita bimaculata* (D. Wood) A. Weber & D. J. Middleton

Taxon 60(3): 778 (2011); C. Puglisi & D.J. Middleton, Gardens' Bulletin Singapore 69(2): 224-228 (2017).

*Synonym.* Chirita bimaculata D. Wood, Notes Roy. Bot. Gard. Edinburgh 31: 368 (1972); Wood, Notes Roy. Bot. Gard. Edinburgh 33: 196 (1974); Burtt, Thai Forest Bull., Bot. 29: 87 (2001).

### Ha TD, Tran TB, Ha MT, Nguyen MHQ & Bui TH

Herb: 50 cm tall, internodes 2-10 cm long. Stems: succulent, unbranched. Leaves: usually opposite, apart from the basal leaf; petiole 0.2-2.5 cm long, pubescent; leaves green above, light green below, lanceolate or ovate, 3.2-30 × 1.4-19 cm; base cordate, rounded or attenuate; apex acuminate or acute; upper surface pubescent, lower surface glabrous or pubescent; leaf margins without hairs or with few hairs, entire; secondary veins 8-15 paired. Inflorescences: the peduncle is reduced to 15 mm long and usually grows along the petiole; bracts absent; the petiole is 5-20 mm long and pubescent; bud apex truncate or acuminate outside pubescent; flowers bilaterally symmetrical. Calvx: tube 0.3-1 mm long; lobe elliptic or lanceolate to linear, tip outside and margin pubescent,  $5-10 \times 0.7-1.8$  mm; apex acuminate; margin entire, occasionally toothed. Corolla: to 21 mm long; petals fused, upper lip 2 lobes, lower lip 3 lobes; yellow with a red-brown patch (consisting of two red-brown spots fused) inside, pubescent; base of tube glabrous, broader part sparsely hairy; tube 10-19 mm long; lobes broadly elliptic, apex rounded, pubescent, upper lobes  $1-4 \times 2.5-5.1$  mm, lateral lobes  $2.5-5 \times 3.3-6$  mm, lower lobes 2.3-6 $5.2 \times 2.5$ -7.5 mm. Stamens: arising 5-11 mm above the corolla base; filaments straight, glabrous, 2-2.6 mm long, 0.2-0.6 mm wide; anthers pubescent,  $1.1-2 \times 0.6-1.1$  mm. Disk: 0.2-0.9 mm high, white, glabrous. Pistil: 11.5-15 mm long; ovary 2-6 mm long, apex pubescent; style 5-7.5 mm long, pubescent; stigma 0.5-1.1 mm long, glabrous except for the hairy margin. Fruit: 1.5-5 cm long, 1.2-2 mm in diameter, usually curved, sometimes straight. Seeds: brown, narrowly elliptic,  $0.3-0.4 \times 0.1$  mm.

*Loc. class.*: Thailand, Mae Klang Waterfalls, c. 50 km Southwest of Chiang Mai, c. 430 m.

*Typus:* Burtt, B.L. 5611 (holotype photo E [E00155280]).

*Ecology, flower, and fruit season:* In both Thailand and Vietnam, specimens of the species were collected at waterfalls. Flower and fruit season in November.

*Distribution*: India, Laos, Thailand. In Vietnam, species are found in Dak Nong (Dray Nur Waterfall).

**Research specimens**: Dak Nong (Dray Nur Waterfall), 5/11/2022, Ha Thi Dung, Dung 051120221 (HN Herbarium).

## 2.2.2. Identification key of genus Microchirita in Vietnam

- 1A. Bracts present

- 1B. Bracts absent
- - 3B. Characteristics of the corolla are not as above
  - 4A. The outer corolla lobes white




Figure 1. Morphology of Microchirita bimaculata's stems and leaves A, B. flowering and fruiting branch, unbranched stem; C, D. leaves, inflorescences, fruits; E. leaf base (Photos: Vu Anh Thuong, 2024)




Figure 2. Morphology of Microchirita bimaculata's flowers

A. apex of flower bud truncate; B. apex of flower bud acuminate; C-E. calyx; G-H. bilaterally symmetrical flowers, petals fused, upper lip 2 lobes, lower lip 3 lobes; I-L. corolla opened (K: consisting of two red-brown spots fused)

(Photos: Vu Anh Thuong, 2024)




Figure 3. Morphology of Microchirita bimaculata's stamens and pistil A-C. filament straight, anther pubescent; D. calyx opened, pistil; E. pistil; G. disk at the base of ovary; H-I. style and stigma
(Photos: Vu Anh Thuong, 2024)

### 2.2.3. Discussion

*M. bimaculata* is distinguished from the other 7 recorded *Microchirita* species in Vietnam by the characteristics of "bracts absent; corolla yellow with a red-brown patch (consisting of two red-brown spots fused) inside".

This species has not been evaluated by the IUCN. It is identified in Vietnam from one set of specimens collected in Dak Nong province. This species also has not been found in other provinces, therefore its conservation status is recommended as DD.

The proposed Vietnamese name is "Tai voi nhỏ hai đốm," in which "Tai voi nhỏ" is the genus name, "hai đốm" is the meaning of the species epithet "bimaculata" e.g. two red-brown spots inside the corolla.

### 3. Conclusions

*Microchirita bimaculata* (D. Wood) A. Weber & D. J. Middleton is a newly recorded species for the flora of Vietnam. Up to now, the genus *Microchirita* has been recorded with 8 species in Vietnam.

The detailed description of *M. bimaculata* presented in the study includes the accepted scientific name, synonym, morphological description, loc. class., typus, ecology, flower and fruit season, distribution, research sampling, images.

**Acknowledgements.** We would like to thank Project NVCC09.07/24-24 for providing funding to complete the article and the HN herbarium for allowing us to study the specimens of the genus *Microchirita*.

#### REFERENCES

- [1] https://powo.science.kew.org/ [Accessed September 24, 2024].
- [2] Puglisi C & Middleton DJ, (2017). A revision of *Microchirita* (Gesneriaceae) in Thailand. *Gardens' Bulletin Singapore*, 69(2), 211-284.
- [3] Xin ZB, Li RF, Maciejewski S, Fu LF, Do TV & Wen F, (2022). *Microchirita minor* (Gesneriaceae), is a new species from north-western Vietnam. *PhytoKeys*, 215, 65-71.
- [4] Vu XP. Gesneriaceae Dumort, 2017. *Flora of Vietnam* 18. Publishing House for Science and Technology, 77-125.
- [5] Tran TB, Bui TH & Nguyen VQ, 2019. A study on the diversity of taxon ranks of Magnoliophyta distributed in both Vietnam and Thailand. *HNUE Journal of Science*, *Natural Sciences*, 64(10A), 128-132.
- [6] Thiers B. Index Herbariorum: A global directory of public herbaria and associated staff, New York Botanical Garden's Virtual Herbarium. [Online], Available: https://sweetgum.nybg.org/science/ih/. [Accessed September 24, 2024].
- [7] IUCN, (2019) Guidelines for Using the IUCN Red List Categories and Criteria. Version 14. Prepared by the Standards and Petitions Subcommittee. http://cmsdocs.s3.ama.zonaws.com/RedListGuidelines.pdf.